



## **Model Number**

### SBL-8-H-900-IR-SL-V-4288

Background suppression sensor with 4-pin, M12 x 1 connector and fixed cable with 4-pin, M12 socket

## **Features**

- Background suppression sensor for roller conveyors
- For installation between the rollers on a roller conveyor
- Very small black-white difference
- · Adjustable detection range
- · Can be connected in series
- 3 in 1: Diffuse mode sensor, pneumatic valve and integrated control logic

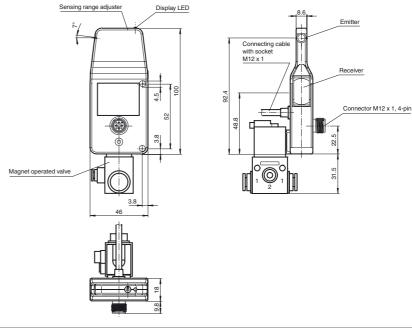
## **Product information**

Sensors of the SBL series are used to easily control material flow on roller conveyors in material handling and other branches.

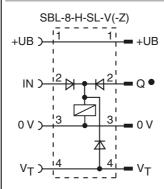
The SBL series is a precise background suppression sensor according to the 3 element method. The sensor features superior background suppression and a very good ambient light immunity. Material and transport container of all colors and opacities are reliably detected.

The special design allows the sensor to be mounted between the rollers of a roller conveyor or any other conveying unit. Mounting between the rollers is easy and protects the sensor.

## **Dimensions**

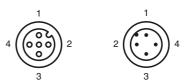


## **Electrical connection**

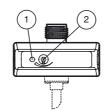


- O = Light on
- = Dark on

# **Pinout**



## Indicators/operating means



	1	Signal display	yellow
	2	Sensing range adjuster	

#### **Technical data** General specifications Detection range 40 ... 900 mm 40 ... 340 mm Detection range min. 40 ... 900 mm Detection range max Adjustment range 340 ... 900 mm standard white 200 mm x 200 mm Reference target Light source Light type modulated infrared light, 880 nm Black/White difference (6 %/90 %) < 10 % Diameter of the light spot approx. 60 mm at detection range 900 mm Cascadability At 20°C max. 38 sensors per line Ambient light limit continuous light 30000 Lux, Fluorescent lamp 5000 Lux Functional safety related parameters $\mathsf{MTTF}_\mathsf{d}$ 1100 a Mission Time (T<sub>M</sub>) 20 a 0 % Diagnostic Coverage (DC) Indicators/operating means Function display LED yellow: lights when object is detected Controls Detection range adjuster **Electrical specifications** 24 V DC ± 20 % Operating voltage $U_{B}$ Ripple max. 10 % No-load supply current max. 115 mA $I_0$ Output Switching type dark on Signal output 1 PNP, short-circuit protected, reverse polarity protected Switching voltage max. 30 V DC max. 200 mA Switching current Switching frequency 100 Hz Response time 5 ms Pneumatic output 3/2 way valve Type of valve currentless closed Operating pressure 0 ... 4 bar (0 ... 58 psi) Medium air **Ambient conditions** Ambient temperature -15 ... 50 °C (5 ... 122 °F) -30 ... 60 °C (-22 ... 140 °F) Storage temperature Mechanical specifications IP65 Protection degree Connection connector M12 x 1, 4-pin; Connecting cable with Socket, straight M12 x 1; Length: 1930 mm Material Housing plastic Optical face plastic lens approx. 200 g Compliance with standards and directives EMC Directive 2004/108/EC Directive conformity Standard conformity EN 60947-5-2:2007 Product standard IEC 60947-5-2:2007 Shock and impact resistance IEC / EN 60068. half-sine, 40 g in each X, Y and Z directions IEC / EN 60068-2-6. Sinus. 10 -1000 Hz, 10 g in each X, Y and Vibration resistance Z directions Approvals and certificates **UL** approval cULus Listed, Class 2 Power Source, Type 1 enclosure CCC approval Products with a maximum operating voltage of ≤36 V do not

### **Accessories**

#### OMH-SBL-01

Mounting bracket for sensors of SBL series

### V1-G-2M-PVC

Cable socket, M12, 4-pin, PVC cable

### V1-G-5M-PVC

Cable socket, M12, 4-pin, PVC cable

#### V1-W-2M-PUR

Cable socket, M12, 4-pin, PUR cable

### V1-W-5M-PUR

Cable socket, M12, 4-pin, PUR cable

#### V1S-TEE-V1/V1S

T-Distributor, M12 connector to M12 socket/connector

## Schraubendreher 0,5 x 3,0 mm

Screwdriver

Additional accessories can be found in the Internet.

223834\_eng.xml

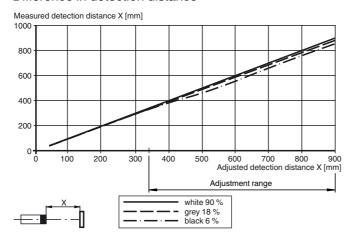
PEPPERL+FUCHS

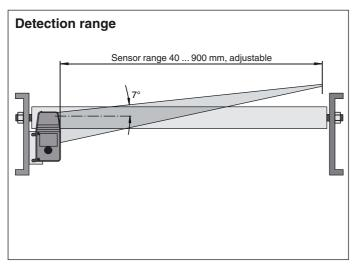
www.pepperl-fuchs.com

bear a CCC marking because they do not require approval.

## **Curves/Diagrams**

## Difference in detection distance





## **Options:**

Sensors with the version -V are equipped with a solenoid valve and can directly control a 3/2 way pneumatic actuator, without any-interaction of an external system controlling unit (PLC). As soon as conveyed goods are detected, the diffuse mode sensor gives an electrical-signal to the pneumatic solenoid valve, which is then activated.

Sensors with the control logic option -SL-(V) allows up to 50 diffuse mode sensors to be connected-to each other (data and power), depending on the current consumption of sensor and solenoid valve. An additional supply power and data bus cable is used to interconnect the sensors with control logic option -SL. All necessary functions for controlling the material flow of conveyed goods are supported, such as: single feed, single release, slug release, external motor and solenoid valve control. It is also possible to energize the valves of all sensors included in the cascade by slug release (VT). To do this, apply the positive supply voltage (+UB) on the input VT of the first sensor.

Sensors with timing function -Z features the adjustment of the ON- and OFF delay of the output independently. This optimizes control of the solenoid valve. A zero pressure accumulation of the conveyed goods can be realized with application of time ONand OFF delay of the output. The ON- and OFF delay to control the switching of the solenoid valve may be adjusted between 0 and 2 seconds.

Additional power supply between every 20 to 25 sensors can be realized by the use of the power in feed junction V1S-TEE-V1/ V1S in combination with a cable V1-G-...-PVC. This features to practically connect any number of SBL sensors in series. Attention should be paid to the maximum rated current of the cable and the connectors which usually is max. I = 4 A. For more details on the maximum rated current of single components, please refer to our datasheet values. For the electrical supply of the sensors the country specific standards have to be considered.

### Note:

Use a screwdriver to adjust the sensing range. We strongly recommend to use the screwdriver given in the accessories section.

www.pepperl-fuchs.com