





 ϵ



Model Number

SBL-8-H-900-IR/30/59/65b/73

Background suppression sensor with 4-pin, M12 x 1 connector

Features

- Background suppression sensor for roller conveyors
- For installation between the rollers on a roller conveyor
- · Very small black-white difference
- Adjustable detection range

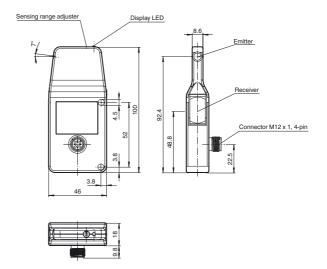
Product information

Sensors of the SBL series are used to easily control material flow on roller conveyors in material handling and other branches.

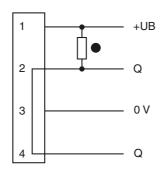
The SBL series is a precise background suppression sensor according to the 3 element method. The sensor features superior background suppression and a very good ambient light immunity. Material and transport container of all colors and opacities are reliably detected.

The special design allows the sensor to be mounted between the rollers of a roller conveyor or any other conveying unit. Mounting between the rollers is easy and protects the sensor.

Dimensions



Electrical connection

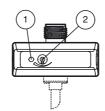


- O = Light on
- = Dark on

Pinout



Indicators/operating means



	1	Signal display	yellow
	2	Sensing range adjuster	

Pepperl+Fuchs Group

www.pepperl-fuchs.com

Technical data General specifications

Detection range 40 ... 900 mm

Detection range min. 40 ... 340 mm

Detection range max. 40 ... 900 mm

Adjustment range 340 ... 900 mm

Reference target standard white 200 mm x 200 mm

Light source IRED

Light type modulated infrared light , 880 nm

Black/White difference (6 %/90 %) < 10 %

Diameter of the light spot approx. 60 mm at detection range 900 mm

Ambient light limit continuous light 30000 Lux, Fluorescent lamp 5000 Lux

Functional safety related parameters

Indicators/operating means

Function display LED yellow: lights when object is detected

Controls Detection range adjuster

Electrical specifications

 Operating voltage
 U_B
 24 VDC -20% +10%

 Ripple
 max. 10 %

 No-load supply current
 I₀
 max. 20 mA

Output

Switching type dark on
Signal output 1 NPN, short-circuit protected, reverse polarity protected
Switching voltage max. 30 V DC
Switching current max. 200 mA

Switching frequency f 100 Hz
Response time 5 ms

Ambient conditions

Ambient temperature -20 ... 50 °C (-4 ... 122 °F) Storage temperature -30 ... 60 °C (-22 ... 140 °F)

Mechanical specifications

Protection degree IP65

Connection connector M12 x 1, 4-pin

Material

Housing plastic
Optical face plastic lens
Mass approx. 50 g

Compliance with standards and directi-

ves

Directive conformity EMC Directive 2004/108/EC

Standard conformity

Product standard EN 60947-5-2:2007 IEC 60947-5-2:2007

Shock and impact resistance IEC / EN 60068. half-sine, 40 g in each X, Y and Z directions

Vibration resistance IEC / EN 60068-2-6. Sinus. 10 -1000 Hz, 10 g in each X, Y and

Z directions

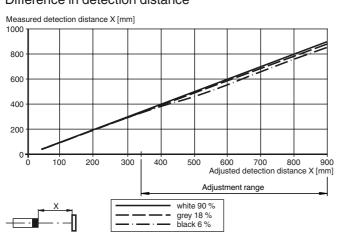
Approvals and certificates

UL approval cULus Listed, Class 2 Power Source, Type 1 enclosure

CCC approval Products with a maximum operating voltage of ≤36 V do not bear a CCC marking because they do not require approval.

Curves/Diagrams

Difference in detection distance



Accessories

OMH-SBL-01

Mounting bracket for sensors of SBL series

V1-G-2M-PVC

Cable socket, M12, 4-pin, PVC cable

V1-G-5M-PVC

Cable socket, M12, 4-pin, PVC cable

V1-W-2M-PUR

Cable socket, M12, 4-pin, PUR cable

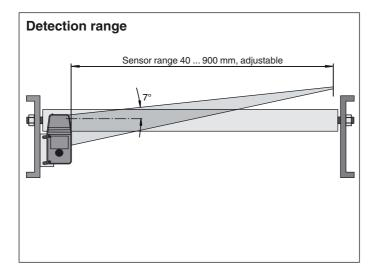
V1-W-5M-PUR

Cable socket, M12, 4-pin, PUR cable

Schraubendreher 0,5 x 3,0 mm

Screwdriver

Other suitable accessories can be found at www.pepperl-fuchs.com



Options:

Sensors with the version -V are equipped with a solenoid valve and can directly control a 3/2 way pneumatic actuator, without any-interaction of an external system controlling unit (PLC). As soon as conveyed goods are detected, the diffuse mode sensor gives an electrical-signal to the pneumatic solenoid valve, which is then activated.

Sensors with the control logic option -SL-(V) allows up to 50 diffuse mode sensors to be connected-to each other (data and power), depending on the current consumption of sensor and solenoid valve. An additional supply power and data bus cable is used to interconnect the sensors with control logic option -SL. All necessary functions for controlling the material flow of conveyed goods are supported, such as: single feed, single release, slug release, external motor and solenoid valve control. It is also possible to energize the valves of all sensors included in the cascade by slug release (VT). To do this, apply the positive supply voltage (+UB) on the input VT of the first sensor.

Sensors with timing function -Z features the adjustment of the ON- and OFF delay of the output independently. This optimizes control of the solenoid valve. A zero pressure accumulation of the conveyed goods can be realized with application of time ONand OFF delay of the output. The ON- and OFF delay to control the switching of the solenoid valve may be adjusted between 0 and 2 seconds.

Additional power supply between every 20 to 25 sensors can be realized by the use of the power in feed junction V1S-TEE-V1/ V1S in combination with a cable V1-G-...-PVC. This features to practically connect any number of SBL sensors in series. Attention should be paid to the maximum rated current of the cable and the connectors which usually is max. I = 4 A. For more details on the maximum rated current of single components, please refer to our datasheet values. For the electrical supply of the sensors the country specific standards have to be considered.

Note:

Use a screwdriver to adjust the sensing range. We strongly recommend to use the screwdriver given in the accessories section.

www.pepperl-fuchs.com

Copyright Pepperl+Fuchs

Singapore: +65 6779 9091