



Model number

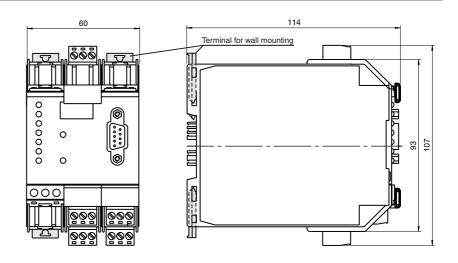
VAG-PB-KF-R4

PROFIBUS gateway cabinet module

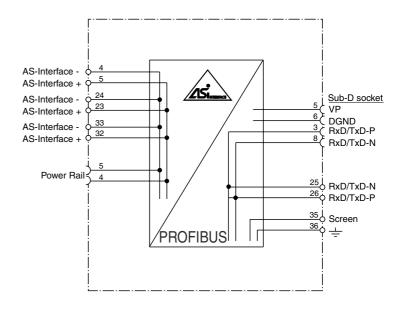
Features

- · Connection to PROFIBUS DP
- Commissioning, without PROFIBUS communication
- All AS-Interface functions possible via PROFIBUS
- PLC functionality
- Power supply from AS-Interface
- · Coded, removable terminals
- Error diagnostics via LEDs and LCD
- Parameterization and monitor software
- · Power Rail connection

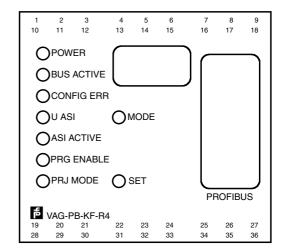
Dimensions



Electrical connection



Indicating / Operating means



Pepperl+Fuchs Group www.pepperl-fuchs.com

Technical data		
General specifications		
AS-Interface specification		V2.0
PLC-Functionality		integrated
Diagnostics function		integrated
Indicators/operating means		
Display		2-digit LC Display for address and error message
LED BUS ACTIVE		PROFIBUS master detected; LED green
LED AS-i ACTIVE		AS-Interface operation normal; LED green
LED CONFIG ERR		configuration error; LED red
LED PRG ENABLE		autom. programming; LED green
LED POWER		voltage ON; LED green
LED PRG MODE		projecting mode active; LED yellow
LED U AS-i		AS-Interface voltage; LED green
Switch SET		Selection and setting of a slave address
Button MODE		Mode selection/save configuration
Electrical specifications		
Insulation voltage	Ui	≥ 500 V
Rated operational voltage	U _e	from AS-Interface
Rated operational current	l _e	≤ 180 mA from AS-Interface
Interface		
Interface type		RS 485
Protocol		PROFIBUS
Transfer rate		9.6; 19.2; 44.44; 93.95; 187.5; 500; 1500 kBit/s self-synchronizing
Connection		
PROFIBUS		RS 485 Interface and removable coded terminals
AS-Interface		removable coded terminals, Power Rail
Ambient conditions		
Ambient temperature		0 55 °C (32 131 °F)
Storage temperature		-15 75 °C (5 167 °F)
Mechanical specifications		
Protection degree		IP40 (housing), IP20 (terminals)
Mass		420 g
Construction type		Low profile housing , plastic

Function

The VAG-PB-KF-R4 is a complete PROFI-BUS master with an IP20 rating designed for use in cabinets. The KF cabinet housing of the PROFIBUS Gateway offers all the advantages of the serial master, such as Power Rail connections and coded, removable ter-

Two operating modes are available for the exchange of data across PROFIBUS DP: standard and expanded. In standard mode the gateway uses a fixed I/O configuration so that it can be put into operation without additional parameter assignment. In expanded mode the data structure can be optimised, enabling the user to define the data size sent to the PROFIBUS master.

Two push buttons are used for address assignment, acceptance of the desired configuration and for adjustment of the PROFIBUS address and baud rate. In configuration mode, all detected AS-Interface slaves are displayed on the 2-digit LCD. In normal operation, the LCD is blank unless the master detects a faulty AS-Interface slave. There are 7 LEDs on the front panel, showing the current status of the AS-Interface line.

PLC Functionality

The VAG-PB-KF-R4 provides 16 kByte program memory, 8 kByte RAM, 1024 counters and 1024 timers for PLC functionality. These capacities suffice to process data on the AS-Interface. Thus the master can also be operated in "stand-alone" mode. The program processing time is 2 ms per 1000 word commands. The programming language is based on the STEP5® programming language. The AS-Interface CTRL functions (upload, download, start, stop, read and write internal memory) are available in expanded mode.

Accessories

VAZ-SW-ACT32

AS-Interface software

VAZ-PB-SIM

PROFIBUS master simulator

UPR-05

Universal Power Rail

UPR-E

End cap

Date of issue: 2010-06-14 040572_ENG.xml