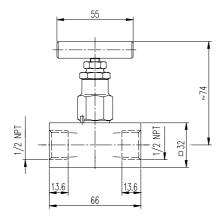
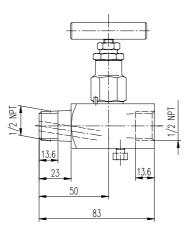
01/09

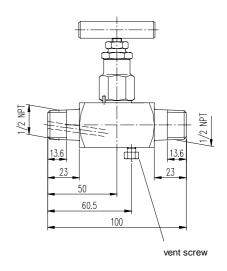
Type 1

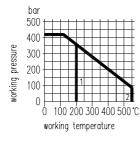


Type 2



Type 3





1 PTFE packing2 graphite packing

		Connections			
Туре	Material	Inlet	Outlet	Remarks	Part no.
1	st. st.	1/2 NPT female		without	N354.03.401.05
	st. st.	1/2 NPT male	1/2 NPT female	vent screw	N354.07.401.05
2	st. st.			with	N354.16.401.05
3	st.st.	1/2 NPT male		vent screw	N354.02.402.05

	Stainless steel 1)		
Components	DIN - Material Number		
Body ²⁾	1.4404 / 316L		
Bonnet	1.4401 / 316		
Valve stem	1.4404 / 316L		
Needle tip 3)	1.4571		
Packing	PTFE up to 200°C (graphite up to 550°C)		
Gland nut	1.4301		
T-handle	stainless steel		

- For max. working pressure 700 bar (10.000 psi):
 Part no. N 354.03.401.85 replaces N 354.03.401.05
- External stem thread
- Stem with cold rolled surface, back seat and non-rotating needle tip
- Type with 1/4 NPT thread on request
- The valves can be supplied according to NACE-standard On request:
- Anti-tamper facility
- Panel mounting
- Extended body on male inlet port
- Padlocking facility
- 1) Can also be supplied for oxygen service. Please notice order instruction B 3!
- 2) Available with inspection certificate 3.1 acc. to EN 10 204
- 3) Also available with soft tip in KEL-F $^{\otimes}$ (PCTFE) or POM