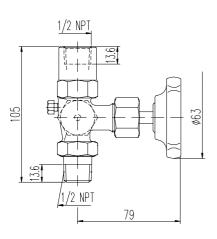
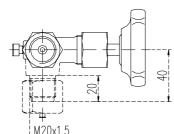
01/09

Type 1

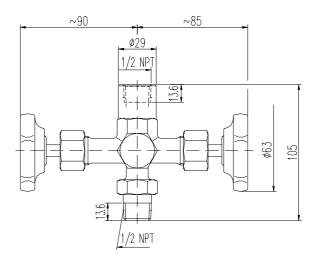
Pressure gauge valve without alternative with test connection

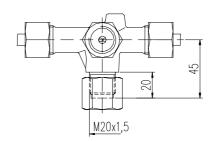




Type 2

Double pressure gauge valve with test connection





MOUNTING ACCESSORIES see section 10

			Part no.		
			Type 1 Type 2		Type 2
	Connection thread		without	with	with
PN	d	Material	test connection M 20 x 1,5		
400	1/2 NPT	steel st. st.	S004.16.183 S004.16.283	S004.17.135.02 ³⁾ S004.17.235.02 ³⁾	\$004.60.135.02 \$004.60.235.02

	Steel	Stainless steel 1)		
Components	DIN - Material Number			
Body ²⁾	1.0460	1.4571		
Valve stem	1.4104	1.4571		
Needle tip	1.4104	1.4571		
Packing	PTFE up to 200°C			
Union nut	steel	stainless steel		
Vent screw	vent screw 1.45			
Handwheel	plastic			

- Body: die-pressed part
- Surface: steel phosphatized
- Internal stem thread
- Stem with cold rolled surface and non-rotating needle tip
- Valves with alternative test connections optional
- 1) Can also be supplied for oxygen service. Please notice order instruction B 3!
- 2) Available with inspection certificate 3.1 acc. EN 10 204
- 3) With protecting cap and sealing lense