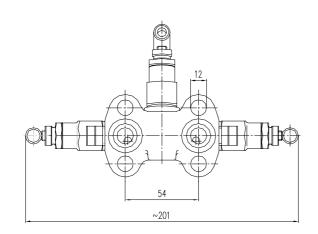
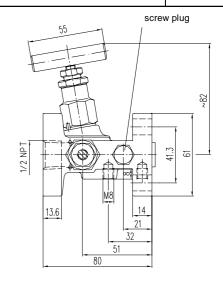
3 valve manifold PN 420 DN 5

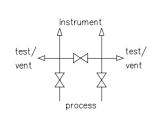
for direct mounting according to DIN EN 61518

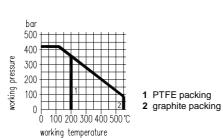
4.25

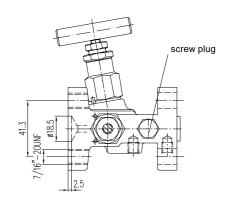
06/10











MOUNTING ACCESSORIES see section 8

| | Connections | | | |
|----------|--|------------------------|-----------------------------------|----------------|
| Material | Inlet | Outlet 4) | Test / Vent | Part no. |
| st. st. | 1/2 NPT female | DIN EN 61518 Type A | 1/4 NPT female with screw plug | N542.46.480.01 |
| st. st. | | | - | N542.46.481.01 |
| st. st. | turned groove Ø 18,5 acc. to DIN EN 61518 | | 1/4 NPT female with screw plug | N542.46.490.01 |
| st. st. | | | - | N542.46.491.01 |

| | Stainless steel 1) | | |
|--------------------|--|--|--|
| Components | DIN - Material Number | | |
| Body ²⁾ | 1.4404 / 316L | | |
| Bonnet | 1.4401 / 316 | | |
| Valve stem | 1.4404 | | |
| Needle tip 3) | 1.4571 | | |
| Packing | PTFE up to 200°C (graphite up to 550°C) | | |
| Gland nut | 1.4301 | | |
| T-handle | stainless steel | | |

- Body: die-pressed part
- External stem thread
- Stem with cold rolled surface, back seat and non-rotating needle tip
- Special types are available
- The manifolds can be supplied according to NACE-standard
- 1) Can also be supplied for oxygen service. Please notice order instruction B 3!
- Available with inspection certificate 3.1 acc. to EN 10 204 Also available with soft tip in KEL-F $^{\otimes}$ (PCTFE)
- or POM
- 4) Dimensions acc. to DIN EN 61518 see order instruction B 4