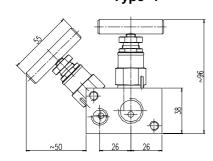


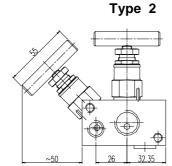
2 valve manifold PN 420 DN 5 - EDM series for pressure instruments with G 1/2 male and for direct mounting to pressure transmitters

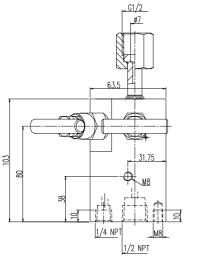
4.08

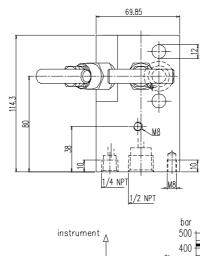
01/12

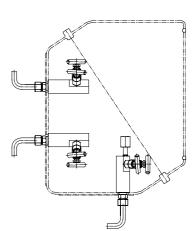






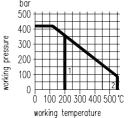






The EDM series manifolds allow direct mounting to a baseplate or a backplate of

the enclosures.



PTFE packing
graphite packing

MOUNTING ACCESSORIES see section 8 and 10

		Connections			
Туре	Material	Inlet	Outlet	Test / Vent	Part no.
1	st. st.	1/2 NPT female	swivel nut G 1/2	1/4 NPT female	N342.44.472.11
2	st. st.	1/2 NPT female	DIN EN 61518, Type A ⁴⁾		N542.44.472.01

process

⊲ test/vent

	Stainless steel ¹⁾		
Components	DIN - Material Number		
Body ²⁾	1.4404 / 316L		
Bonnet	1.4401 / 316		
Valve stem	1.4404		
Needle tip 3)	1.4571		
Packing	PTFE up to 200°C (graphite up to 550°C)		
Gland nut	1.4301		
T-handle	stainless steel		

- External stem thread

- Stem with cold rolled surface, back seat and non-rotating needle tip
- Special types are available
- The manifolds can be supplied according to NACE-standard
- 1) Can also be supplied for oxygen service. Please notice order instruction B 3!
- 2) Available with inspection certificate 3.1 acc. to EN 10 204
- Also available with soft tip in KEL-F[®] (PCTFE) or POM
- 4) Dimensions acc. to DIN EN 61518 see order instruction B 4